Gas **Transmission** 

**Gas Operational Forum** 

WebEx 14<sup>th</sup> May 2020

Slido #GasOps20

national**grid** 



**Gas Transmission** 

# Introduction & Agenda

Joshua Bates Operational Liaison & Business Delivery Manager



nationalgrid

## **Presenters**

#### **National Grid**

Joshua Bates – Operational Liaison and Business Delivery Manager

Martin Cahill - Operational Liaison Lead

George Killick – Operational Strategy Engineer

Phil Hobbins – Commercial Codes Change Manager

Richard Pickup - Network Manager, Gas National Control Centre

Alison Tann – NTS Capacity Manager

Karen Healy – Gas Network Strategy Analyst

### **SGN**

Roger Crane & Chris Trodd

#### **Gas Networks Ireland**

Paul Crowley

#### Wales & West Utilities

**Bethan Winter** 



# Calendar year 2020 Ops forums

All forums will be held via WebEx until further notice

Jan	Feb	Mar	Apr	May	Jun	Jul	Aug	Sep	Oct	Nov	Dec
Lon	Lon	Online	Х	Online	Online	X	X	Lon	Lon	War	X
23/01	20/02	19/03		14/05	18/06			17/09	22/10	19/11	

## Location:

Amba Hotel Strand Charing Cross London WC2N 5HX

# Registration is open for all 2020 events at:

https://www.nationalgridgas.com/data-andoperations/operational-forum

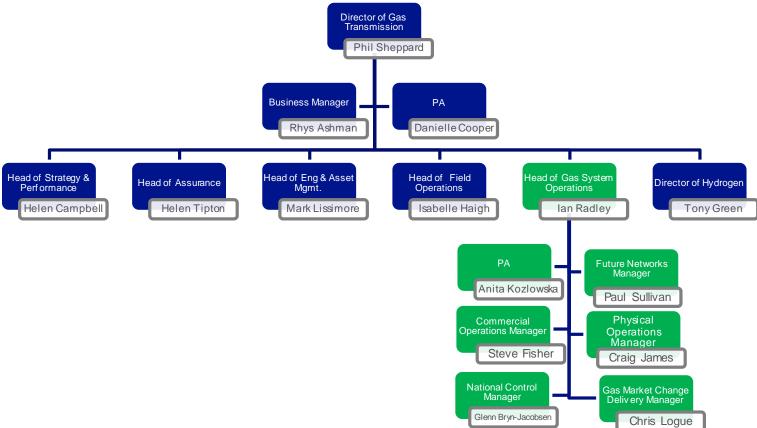
# Housekeeping for WebEx Forums

## **During our WebEx events;**

- Attendees will be automatically muted on dial-in, please ensure your cameras are off too.
- We will break at the end of each section to answer questions, please use the 'raise a hand' function on WebEx and we will un-mute you.
- Alternatively, you can ask any questions via sli.do and we will answer them at the end of each section. The meeting code is #GasOps20.
- For both presenters and any verbal comments, please state your name and company before speaking.



# Gas Transmission Structure from 1<sup>st</sup> January 2020

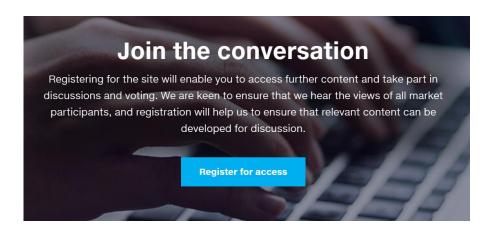


# Resources Available to you

# **Gas Ops Forums**

Throughout the year, we hold regular Operational forum meetings. This forum aims to provide visibility and awareness for our customers and stakeholders to help understand and discuss the operation and performance of the National Transmission System (NTS). We also proactively invite any suggestions for operational topics that would promote discussion and awareness.

Registration is open for all 2020 events at: <a href="https://www.nationalgridgas.com/data-and-operations/operational-forum">https://www.nationalgridgas.com/data-and-operations/operational-forum</a>



For updates and interaction with National Grid please visit; <a href="https://datacommunity.nationalgridgas.com/">https://datacommunity.nationalgridgas.com/</a>

For the National Grid Gas Website, please visit; <a href="https://www.nationalgridgas.com/about-us">https://www.nationalgridgas.com/about-us</a>

## How to contact us

## **Operational Liaison Team**

Joshua Bates: <u>Joshua.Bates@nationalgrid.com</u>

Martin Cahill: Martin.Cahill@nationalgrid.com

**Operational Liaison Email:** 

Box.OperationalLiaison@nationalgrid.com

For updates and interaction with National Grid please visit; <a href="https://datacommunity.nationalgridgas.com/">https://datacommunity.nationalgridgas.com/</a>

For the National Grid Gas Website, please visit; <a href="https://www.nationalgridgas.com/about-us">https://www.nationalgridgas.com/about-us</a>



# **Agenda for Today**

01	Introduction, resources available to you and agenda	
02	Operational overview	10:05
03	COVID-19 Update - LDZ and Power Station demand - Guest Presentation: SGN - Guest Presentation: Gas Networks Ireland - Guest Presentation: Wales and West Utilities	10:15
04	Margins Notice Winter Review	10:50
05	Milford Flows - Operational background - Recent commercial actions	11:05
06	Milford: Constraint Management Tools Available	11:25
07	Summer Outlook	11:35
08	MIPI Project update & future approach	11:45
09	GEMINI Re-Platforming Project	11:55
10	Questions & Feedback	12:00

Please ask any questions using slido #GasOps20 or by raising your hand.

These will be covered at the end of each agenda section

**Gas Transmission** 

# Operational Overview May 2020

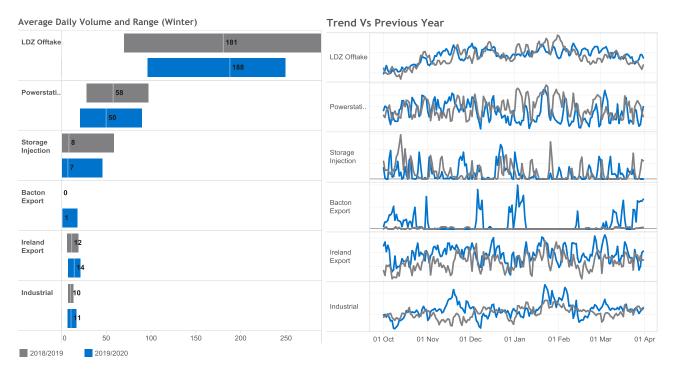
**George Killick**Operational Strategy Engineer

Martin Cahill
Operational Liaison Lead



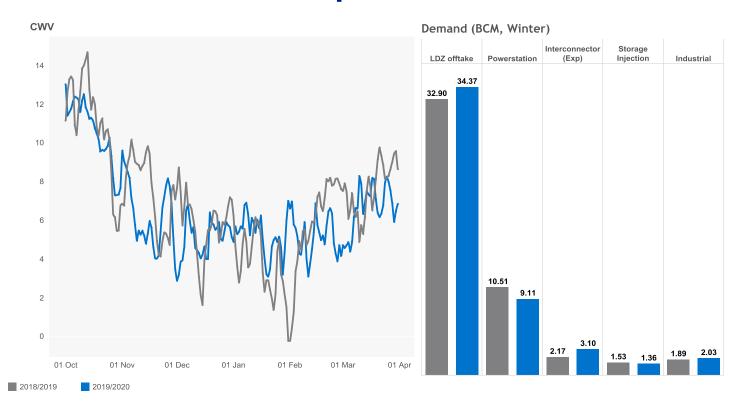
national**grid** 

# **Components of NTS Demand**

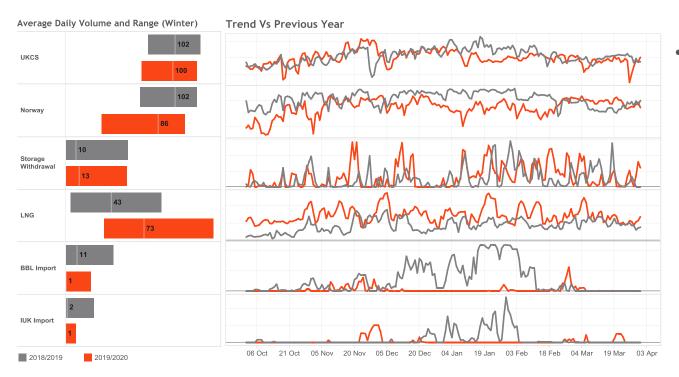


- LDZ Demand has been more consistent this winter
- PS Demand has been slightly lower
  - Exports at both Bacton Interconnectors utilised in mid-winter

# **Demand – CWV & Components**

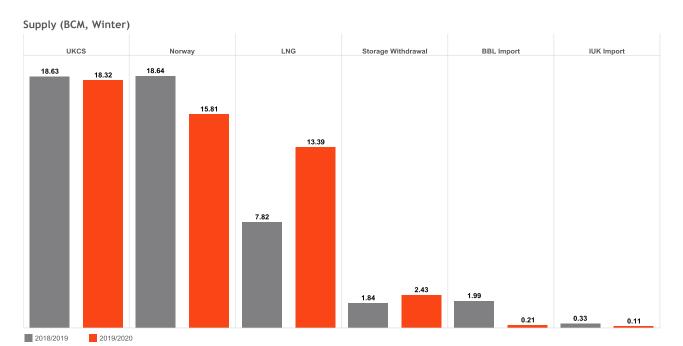


# **Components of NTS Supply**



Storage withdrawal and Norway supplies have reacted to LNG changes, with Interconnector exports also reacting at times of high supply/low prices

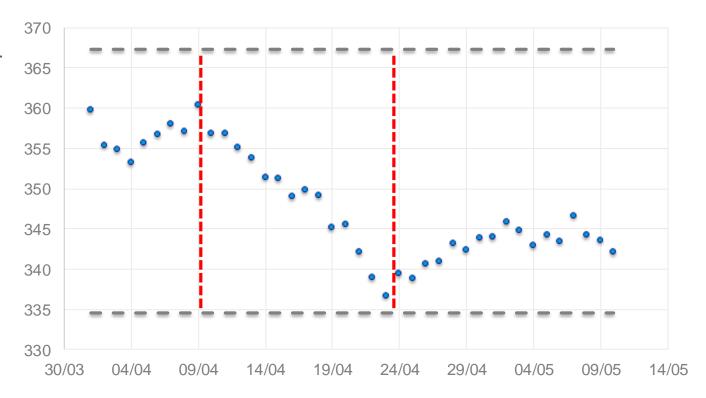
# **Supply - Components**



- LNG supply continued to increase this winter
- Norway reduction in response to this
- Interconnector
   Imports negligible
   even in shoulder
   months

# **Recent Linepack Transition**

- With warmer weather and lower demands, NTS linepack was gradually reduced to a lower level during April
- This increases the efficiency of how the network is operated



# **April Trading**

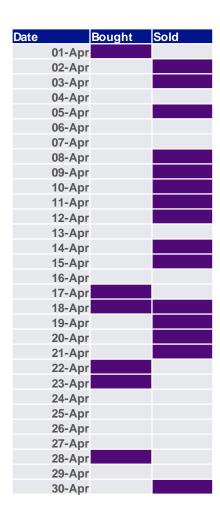
Sell actions typically utilised more heavily during spring months

## During April:

- Bought on 6 days (NBP Title)
- Sold on 15 days (NBP Title & Locational)

## Largest Daily Changes:

- 8<sup>th</sup> April (+3.35mcm)
- 1<sup>st</sup> April (-4.37mcm)



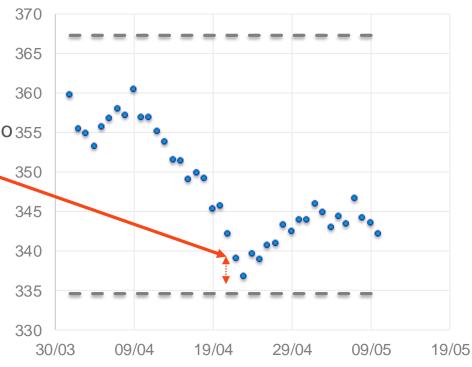
# **Trading Example – 22<sup>nd</sup> April**

 Loss of 2.2mcm, after linepack had already been reduced significantly in previous days

System light due to within day increases to 355
 CCGT and LDZ Demand

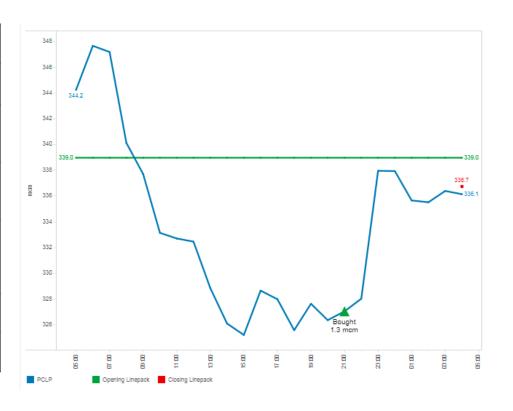
 Cost of taking further actions vs price considered later in the day

 Late supply loss at around 2.30pm meant an additional reduction by which point no further actions would be effective



# **Trading Example – 22<sup>nd</sup> April**

05:00	NTS Linepack started the day at 339.0mcm			
	System opened balanced but became light throughout the morning with increases in CCGT and LDZ Demand			
21:00	PCLP had reduced to 16mcm light, and at this point residual balancing actions were taken with 1.4mcm bought			
	With SAP increasing b 2.4p/therm throughout the day, some storage reacted by switching from injection to withdrawal			
00:00	ight imbalance by midnight. Although Linepack was Iready fairly low at start of the day, physical risk ewed to be minimal – low demand and system heavy precast for the following day			
02:30	Partial supply loss at Bacton reduced Linepack further			
05:00	NTS Linepack closed at 336.7mcm, a loss of 2.3mcm			



Gas Transmission

**COVID-19 Update** 

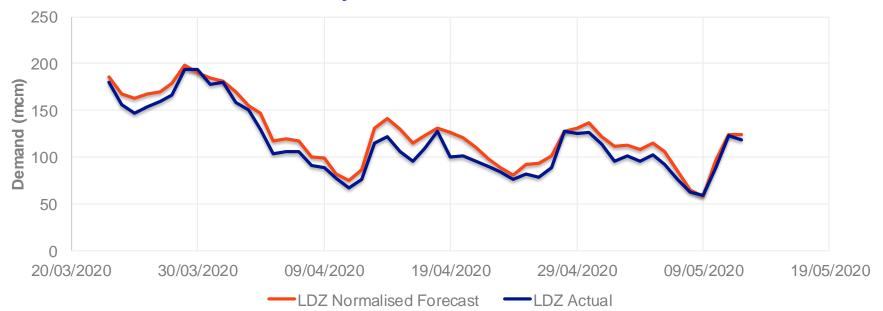
National Grid SGN Gas Networks Ireland Wales and West Utilities



national**grid** 

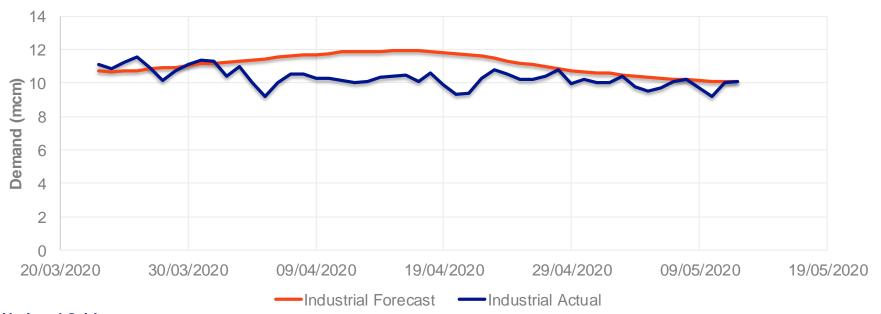
# **Demand Update: LDZ**

On a National Level, the overall reduction in LDZ Demand (compared to expected demand based on CWV has been around 9% since the lockdown in the UK, with reductions in Daily Metered Demand



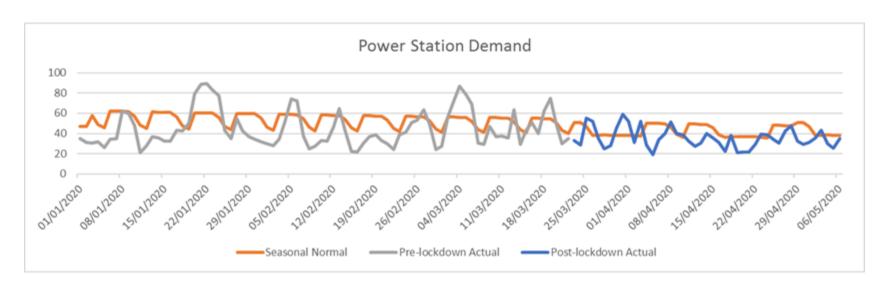
# **Demand Update: Industrial**

# Industrial Demand has reduced on average by 7% (when Shell Backhaul is removed from data set)

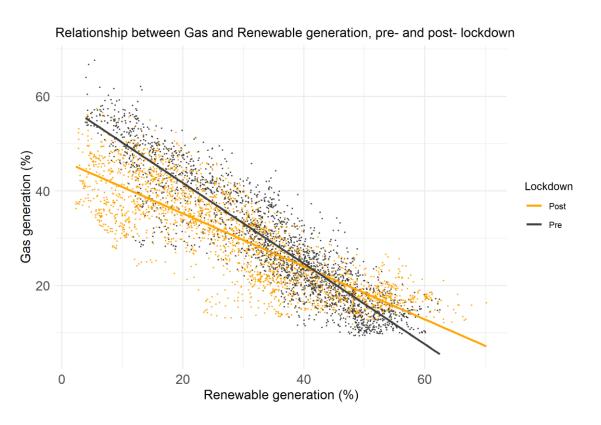


## **Power Station Demand**

# Most difficult to predict – but have seen a reduction on average of around 15% (NTS Direct Connects)

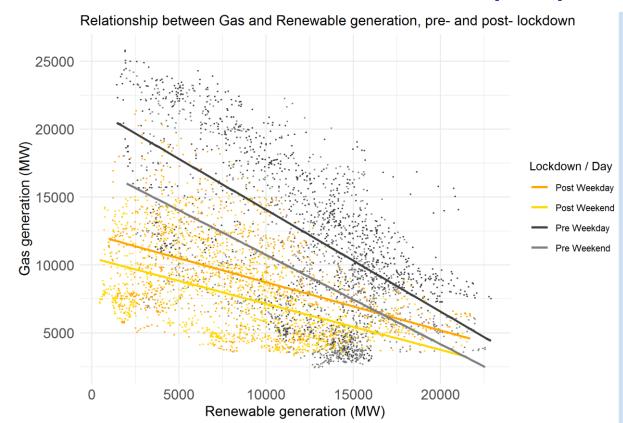


# **Gas & Renewable Generation (%)**



- Gas and renewable generation expressed as a percentage of total generation
- Clear difference between pre- and post-lockdown interaction
- Pre-lockdown there is almost a 1-2-1 interchange between gas and renewable
- Post-lockdown: more renewable displaces less equivalent gas
- Data note:
- We use a proxy for total generation:
  - Transmission + w ind & solar distributed generation
  - We exclude non-renew able distributed generation because of lack of data
- Data comes from all settlement periods for 7 weeks either side of lockdown:
  - Tue 4 Feb Mon 23 Mar; Tue 23 Mar Mon 11 May
- Renewable defined as wind or solar generation

# **Gas & Renewable Generation (MW)**



- Generation expressed in MW, with weekday and weekend separated
- Lower demand at weekends, but similar response
  - as seen by pre- and post- sets of (almost) parallel lines
- Pre-lockdown: as wind comes on the system, gas is taken off
  - Gives a 1-2-1 relationship
- Post-lockdown, with very low overall demand
- Increasing levels of renewables dealt with by two mechanisms
  - Reduce gas generation
    - · this lowers system inertia
  - Increase generation requirement
    - Export on Interconnectors or increase pump storage load
- With lower demands, interconnector exports have increased more regularly to maintain inertia



# **GNI COVID-19 Update**

Paul Crowley, Grid Control Engineer

Presentation to National Grid Operational Forum

14<sup>th</sup> May 2020

# GNI network overview

688,000 Customers



2,427 km Transmission pipeline



11,527 km Distribution pipeline

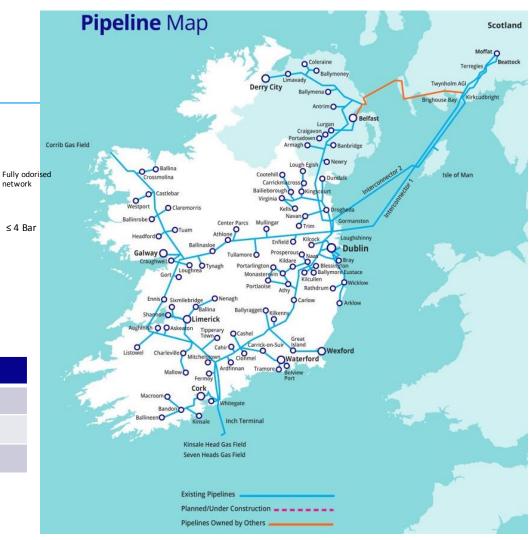


PRE: 17,000 @ 28 min avg. response

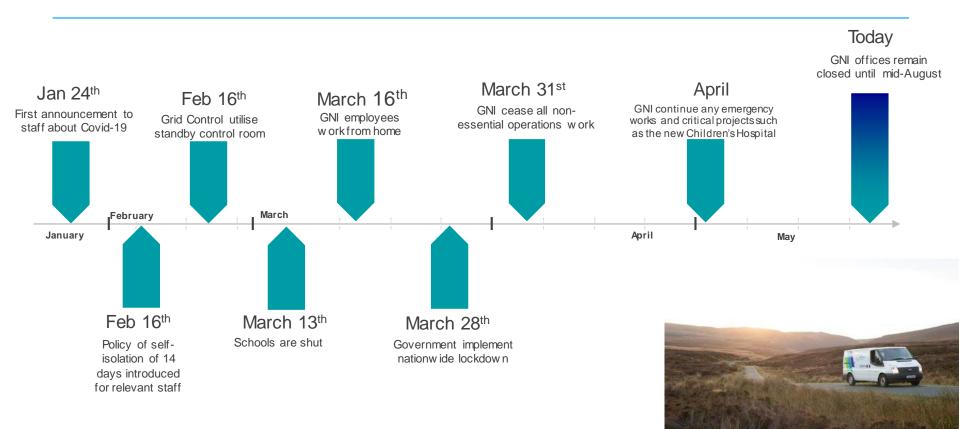


52% of Electricity demand

Entry Points	Exit points	Compressors
Moffat	Twynholm	Beattock
Corrib	Isle of Man	Brighouse Bay
Inch	Gormanston	



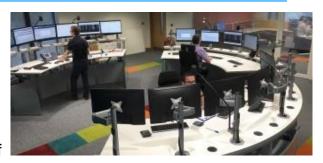
# Timeline of GNI Response to Covid-19



# **Grid Control Response to COVID-19 Crisis**

## Control Room Contingencies

- Controllers have been utilising our standby control room (located a 25 minute drive from our main Cork City HQ control room) for the 12-hour day shifts.
- Night shifts remain at our HQ to help reduce risk of cross-contamination.
- The number of Grid Controllers has been reduced from 3 to 2 for day shifts to free up an extra resource for added flexibility.
- A standby-rota of competent engineers who have previous experience of working as a Grid Control operator has been prepared to minimise any disruptions to operations in the event of a Covid-19 outbreak.



- Within day demand behaviour Sold over 140 GWh of gas on the trading platform since early March to keep pressures balanced due to shippers leaving gas on network.
- Pressures have been increased on our subsea pipelines from Scotland in order to maintain linepack and guard against any unforeseen supply issues.
- Corrective and reactive maintenance activities are continuing with one-person activities, PPE, social distancing being observed.
   Planned maintenance activities are postponed.

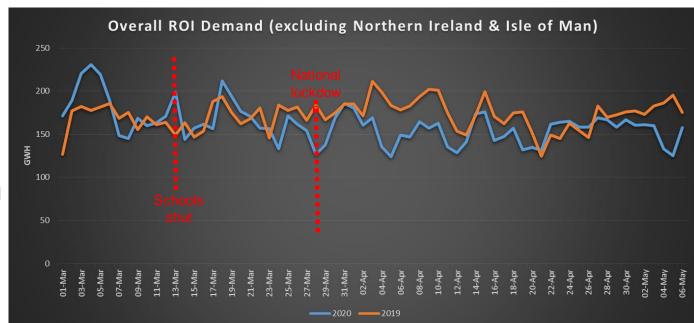


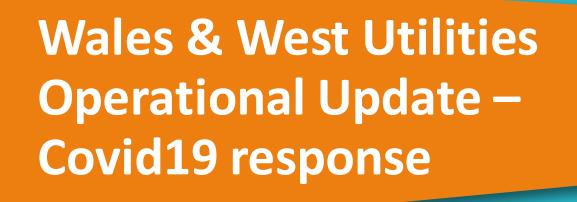


## **Impact on Demand**

Overall gas demand has reduced in ROI by 6% across March, April and early May since 2019.

- Electricity usage has remained stable despite the lockdown.
- Gas-fired Power Stations had a 61% share of the electricity mix in the last month.
- Certain sectors saw a sharp decline due to the lockdown – with major falls in construction, education, laundry and travel.
- Pharma, Biomedical and Food and Beverage remain very strong.







**Bethan Winter** 

System Operation Manager

## We are Wales & West Utilities



We look after the pipes that keep the gas flowing to Wales and south west England

We heat homes, power businesses and keep the lights on

We are the gas emergency service, responding to gas leaks

7.5m people rely on the services that our 1600-strong team deliver

Industry leading levels of health & Safety and customer service performance

## The challenge

Unprecedented situation Communities relying on us now more than ever We still need to maintain reliable supplies We still need to visit homes Relying on our colleagues to deliver for customers

## Preparing our people

## Inform

Keep our colleagues up to date on developments



## **Engage**

Show visible leadership



## **Support**

Provide information to keep colleagues safe and look after their wellbeing

## Listen

Demonstrate genuine two way engagementact on feedback



- Daily updates
- Weekly Colleague Email
- Regular Management Cascades
- Customer Contact Guide
- Leadership Films
- Blogs and Vlogs
- Internal newsletter
- Use technology
- Self-serve
- Guides and tools for Managers
- Articles and Top Tips
- DSE guidance
- Wellbeing e-newsletter
- 'Ask Us Anything' Live events
- Line manager engagement





## **Current status**

- Still maintaining an incident command process
- Operationally no issues, all working well, focus on Emergency Work, repairs and key maintenance,
  - Some replacement and capital works have now restarted
    - No customer impact and usual social distancing and hygiene rules followed
  - Standards of service of attendance to gas escapes excellent
  - Workload is low, weekdays are like weekends etc
- Absence is now lower than BAU at circa 2.5% That equates to just 35 people



## **System Operation**

- Control room (16) can work over 2 sites but are currently back at our main office
  - New handover procedures
  - Social distancing in the control room
  - Increased cleaning
  - Departing shift use a different exit to the oncoming team
- Support team (16) all working from home
- Flexibility from the team and technology has enabled us to continue business as usual

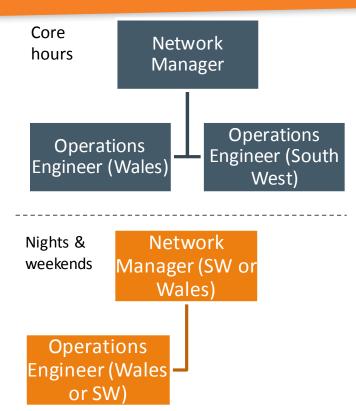


# Team Communications (Sys Ops specific)

- Significant and successful use of video and teleconferencing
- Use of forms to gather information and obtain feedback
- Regular catch-ups within team hierarchy
- Weekly placeholders for cross team meetings / surgeries on specific subject areas:
  - Control room
  - Planning & Gas Quality
  - Biomethane
  - Systems & Technical Support

#### System Operation – further options

- Increase use of 12 hour shifts so that fewer teams are needed
- Reduce planned maintenance and operate the night & weekend structure
- Boost teams with wider team members
- Undertake some strategic activities from home



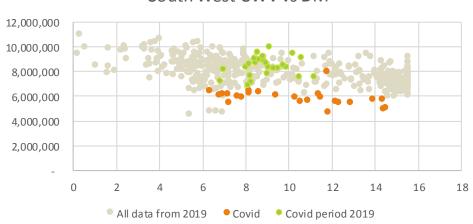


#### Considerations

- How long the issue was likely to go on for
- Type of maintenance we would need to reschedule
- Levels of cover needed before the incident i.e. current fatigue levels
- General demand / weather conditions
- Availability of wider team members to support

#### General observations

- Decreased industrial demand taking into account weather (example below for South West)
  - No need for bank holiday factors in our forecasting
- Normal operational issues associated with warmer weather and lower demand
   South West CWV vs DM



#### Re mobilisation options

- Positive relationship being maintained with local HSE team, regular meetings taking place and a planned intervention on EC&I activities
- Good relationships also maintained with BEIS and Welsh Government, e.g. the Employee testing process is now in place should it be required.
- Re mobilisation current focus, plans take due account of the BEIS documents.
- Capital investment and Replacement works:
  - were there is no customer interaction,
  - subject to specific risk assessment

# **SGN Update**

COVID-19

Thursday 14<sup>th</sup> May 2020



# Six planning and decision-making groups

- 1. Operations group
- 2. BCM Solutions
- 3. HR solutions group
- 4. Corporate impact group
- 5. Stakeholder communications group
- 6. Staying Connected group

Meet between 3 and 5 times a week and produce weekly situation reports

#### **SGN Staff Wellbeing**

- 'Staying Connected' microsite with guidance and support for remote working - now live
- Keep in touch with colleagues individually and through Teams etc, maintain online team meetings
- Be mindful of your own and colleagues mental health, look out for signs of stress
- Maintain a sensible routine if working remotely with breaks and exercise
- Ring each other for a short chat
- If you are finding your situation difficult don't keep it to yourself
- If necessary, professional help is available on Employee Care (EAP)
- Telephone counselling and information line 0800 111 6387 and portal on SGNapp





#### 8 April 2020

As the world responds to the outbreak of COVID-19, our thoughts are with the people affected and those working to help the people most in need.

We're playing our part by making sure the safety and wellbeing of our people and our customers remain our number one priority. But we're conscious of the importance of keeping in touch with one another whether you're working remotely or on the



8 Likes - 3 Comments

#### **SGN Staff**

- 1. All staff that can work at home are
  - 300 laptops provided
  - 300 smart phones issued
  - 300 remote Citrix accounts created
- 2. All offices/depots only have skeleton staff

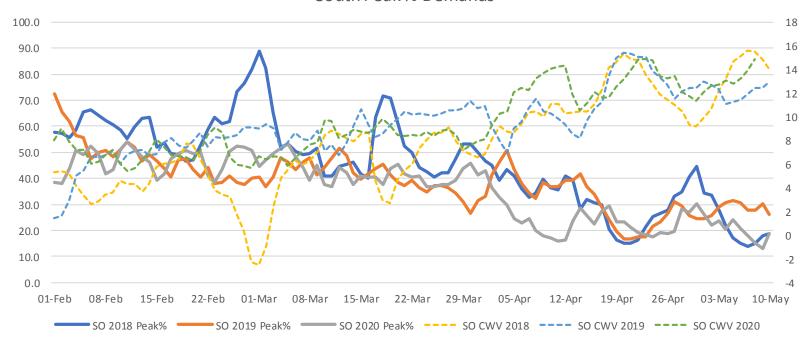


# SGN Demands and Escape Numbers



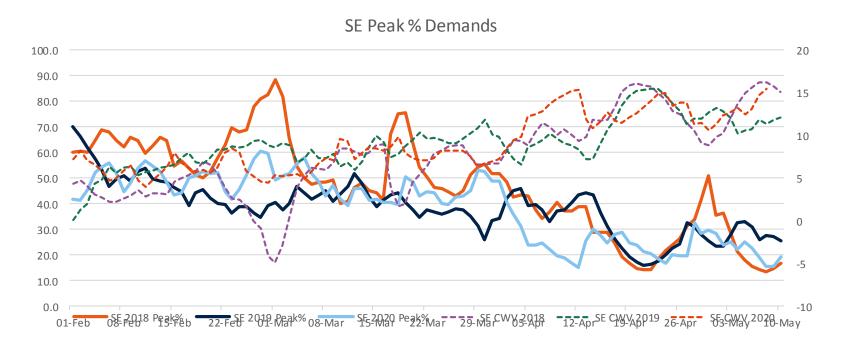
#### **SGN** demands South

#### South Peak % Demands



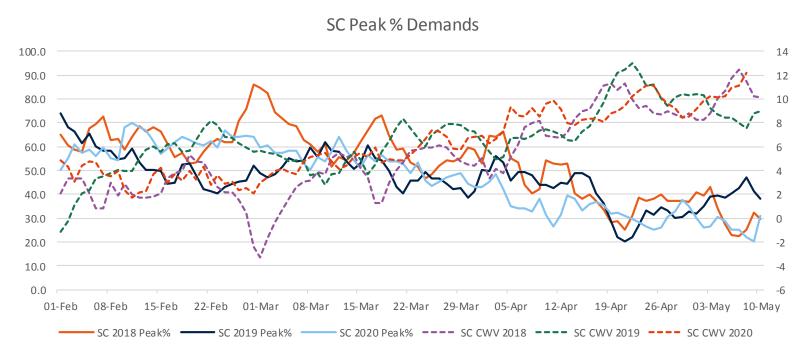


## **SGN** Demands South East





### **SGN Demands Scotland**





# **Escapes April to may 2020**

		Received	
		08/05/2020	08/04/2020
Southern	Uncontrolled	1,046	1,207
	Controlled	525	487
	Team Requests	177	191
Scotland	Uncontrolled	550	468
	Controlled	250	293
	Team Requests	74	43



# **Escapes may 2020 to 2019**

		Received	
		08/05/2020	08/05/2019
Southern	Uncontrolled	5,657	7,690
	Controlled	2,641	3,935
	Team Requests	891	1,307
Scotland	Uncontrolled	2,712	3,868
	Controlled	1,427	2,054
	Team Requests	311	567



#### **Standards**

ALL STANDARDS REMAIN BEING MET by SGN



# Gas Control Centre and Operational control Centre

Managing supply /demand and public safety

a critical function



#### **Gas Control Centre**

#### What have we done?

#### Shifts separated across two sites

- Main control room and contingency site
  - Third facility in alternative office in Horley engineered by IT
  - Investigating alternative hardware for remote working
- Temperature checks for new shifts (skin monitors sourced)
- Strict cleanliness policy on shift change all surfaces cleaned, social distancing between shifts
  - Horley facilities segregated
    - Access to GCC limited to key staff; support staff WFH or in other offices
    - Toilet facilities exclusively allocated to GCC
  - Contingency site separated from depot activities
    - Alternative welfare, relocated gascoseeker tester, PAM tester



#### **Gas Control Centre**

What further mitigations are being considered?

Changes in rotas – e.g. revert to 12 hours

Ex-GCC (current SGN) staff have been contacted for additional support

Arranged for system access to be re-instated

Retired personnel contacted and willingness to support discussed

Local facilities for temporary accommodation explored Remote operation explored and costings sourced



# **Operational Control Centre**

#### What have we done?

#### Shifts separated across two sites

- Main call centre and contingency site
  - Third facility in alternative office in Portsmouth engineered by IT
  - Home working for some
- Temperature checks for new shifts (skin monitors sourced)
- Strict cleanliness policy on shift change all surfaces cleaned, social distancing between shifts



#### The near future

- 1. Home working is likely to be the last removed measure
- 2. No matter what the government decides, GCC are to stay as we are for the next 12 to weeks. I have agreed this at Silver command
- 3. COVID-19 will remain a threat for many months.



Classified as Interna

# **Asset Management**

Actions taken to support the wider business



# **Key contracts**

#### Maintaining regular contact with key contractors

Activity	Company	Network	Status
Aerial surveillance	●eli Air	Southern	•
	PDG DG Helicopters	Scotland	•
Emergency response	national <b>grid</b> Pipeline Maintenance Centre	Southern and Scotland	•
Odourant	RobinsonBrothers  Excellence in Chamistre	Southern and Scotland	•
Weather forecasting	DTN	GCC	•
Maintenance of CNI	Aylesford Electrical	Southern and Scotland	•
Demand forecasting	TPA Solutions	GCC	•



# Winter 2020/2021 forecast supplied by DTN



# Winter 2020/2021 Forecast

- This forecast offers an early look at winter 2020-21 for the UK, based on statistical insight / forecaster experience and research
- The last couple of winters have seen predominant mild westerlies over the UK, especially during December and February. UK cold spells were short-lived and snowfall events infrequent and mostly confined to the higher ground.
- Compared with winters 2018-19 and 2019-20, we see a higher probability that the UK could be affected by a few notable cold spells (widespread sharp frosts and lowland snowfall), as the prevailing mild westerlies are disrupted more frequently.



# Winter 2020/2021 Forecast

- The cold episodes are most likely in first half of winter as opposed to late winter. But the
  distribution of the cold risk could shift to later in winter if we see a major disruption of
  the Stratospheric Polar Votex (high altitude westerly winds), as we did in winter 2017-18.
- The success of this forecast partly hinges on a sustained cooling of the Tropical Pacific sea surface temperatures over the next 6-8 months (La Nina) and also the North and North-East Pacific Ocean being cooler than the long term average during the autumn.
- Winters 2009-10 and 2010-11 were unusual in the persistence and severity of the cold weather impacts over the UK. A repeat of a winter like these has a low probability.





#### Recap: LNG Methodology introduced by Mod 0698

$$LNG_d = Min\left[ECWC_d, \frac{US_d}{2}\right]$$

 $US_d$ 

the expected cold weather capability for all LNG Importation Facilities for the Gas Flow Day

the aggregate usable stock at all LNG Importation Facilities for the Gas Flow Day

- When LNG stocks are high, this methodology ensures that a higher LNG figure contributes to the overall Non-Storage Supply (NSS) number and vice-versa
- Pre-mod 0698, the LNG number was a best view from National Grid and tended to remain constant during winter unless supply patterns changed

#### **Interconnector Methodology**

 The 0669R workgroup also considered changing the contribution of interconnectors to the daily NSS figure using the correlation between interconnector flow and hub price differentials

```
BBL\ Interconnector \\ = Min\left(Max\ BBL\ Technical\ Capability, Average\ Flow\ from\ last\ 2\ Days * \frac{D-1\ NBP: TTF\ Differential}{NBP: TTF\ Average\ Differential\ from\ last\ 2\ Days}\right)
IUK\ Interconnector \\ = Min\left(Max\ IUK\ Technical\ Capability, Average\ Flow\ from\ last\ 2\ Days * \frac{D-1\ NBP: ZEE\ Differential}{NBP: ZEE\ Average\ Differential\ from\ last\ 2\ Days}\right)
```

 However, when this methodology was applied to previous winters, it would have triggered Margins Notices at demand levels below 300mcmd and therefore was not adopted into Mod 0698

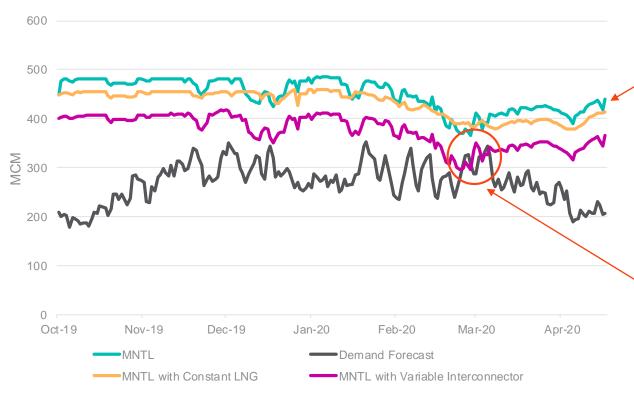
National Grid 64

#### **Monitoring During Winter 2019/20**

- We committed to report back to the industry during and post winter 2019/20, to
  - Share how the new Margins Notice methodology is functioning
  - Review what effect the Interconnector methodology would have had
- We reported on this topic mid-winter in February
- The following graph shows for October 2019 to mid-April 2020:
  - The D-1 demand forecast
  - The actual margins notice trigger level (MNTL) (including the LNG methodology change)
  - What MNTL would have been <u>without</u> the LNG methodology change
  - What MNTL would have been with the LNG methodology change and the revised IC methodology

National Grid 65

#### **Margins Notice Winter Review**



MNTL has usually been above what it would have been, had the new LNG methodology not been introduced

The Margins Notice would have been triggered on 7 days in late Feb / early March had the interconnector methodology been used

#### **Observations**

- A mild winter; no Margins Notices or 95% warnings issued have been issued
- For the majority of the winter, high LNG stock levels and entry flows resulted in a higher MNTL than would have been the case without Mod 0698
- MNTL dropped in late Feb / early March due to a reduction in storage inventories and lower LNG stocks
- Interconnectors have exported as well as imported over the period and flows have been low (typically <10 mcmd). Therefore, had the interconnector methodology been in force, the MNTL would have been materially lower (pink line)
- If the interconnector methodology had been applied in addition to the new LNG methodology:
  - Margins Notices would have been issued on 7 days between 25<sup>th</sup> to 28<sup>th</sup> February and 3<sup>rd</sup> to 5<sup>th</sup> March 2020 despite additional interconnector capability. IUK was even exporting on some of these days, indicating an oversupplied system
  - 95% notices would have been issued on 9 days during the period
- The Margins Notice process for this winter was extended by an additional two weeks to mid-April.

National Grid 67

#### **Conclusions**

- We expected that Mod 0698 would lead to an increase in the number of Margins Notices during winter 2019/20. This didn't happen, mainly because the winter was so mild and due to high LNG flows
- When LNG stocks dropped, the MNTL responded in the mechanistic way designed by Mod 0698
- We do not believe that system conditions in late Feb / early March warranted Margins Notices being issued and therefore the decision not to include the interconnector methodology in Mod 0698 was correct
- We would be interested to hear any views from the industry about the suitability of the Mod 0698 reforms and whether further refinements should be considered.

National Grid 68

Gas Transmission

# Milford Haven Flows & Actions Taken

Richard Pickup
Gas Network Manager (GNCC)

Alison Tann NTS Capacity Manager

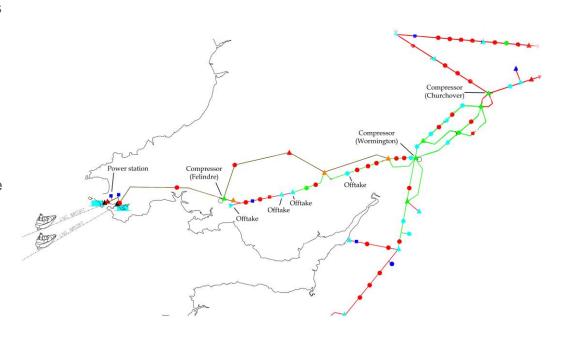


national**grid** 

#### **The South West**

NTS was adapted to connect and transport the gas arriving from the Milford Haven ASEP

- South Wales originally an NTS extremity terminating at Dyffryn Clydach and was designed to flow East to West.
- New 94barg pipeline added to connect the terminals in addition to new compression and flow reversals.
- The South West system has 3 different pressure tiers (94, 75 and 70barg) and requires 3 large pressure reduction stations
- Gas can travel many 100's kms into the NTS

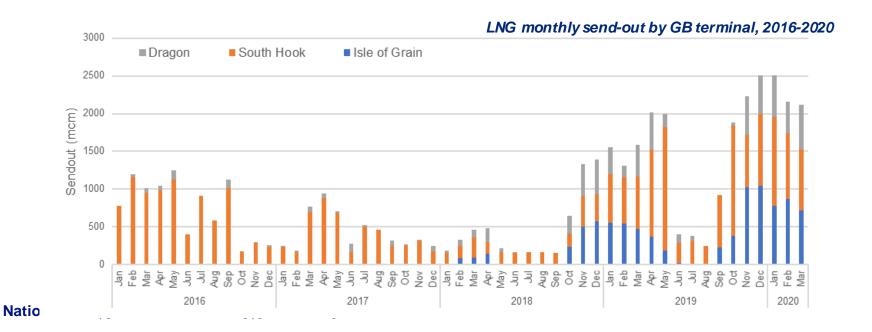


National Grid 70

#### **High Entry Flows**

#### Delivery of LNG to the UK continues to grow

- · The volume of LNG delivered has increased from 2019 levels so far this year
- The Summer Outlook expectation is for LNG deliveries to remain high this Summer



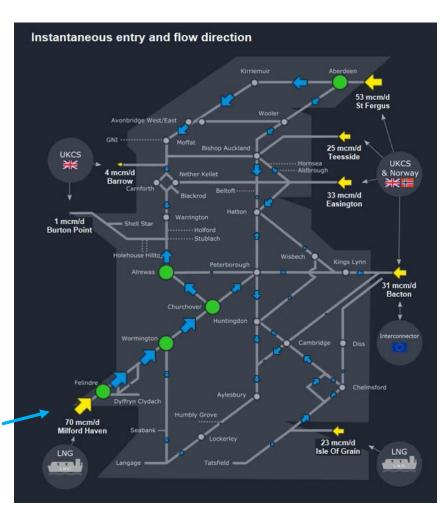
71

#### The Physical Backdrop

#### Capability and Constraints:

- Capability continually varies (seasonally, day to day and within day) due to a number of factors.
  - Demand lower DN and CCGT demand
  - Supplies levels, sustained period, profiling etc.
  - Pressure DN requirements, linepack swing
  - Plant availability (planned and unplanned), trip location and timing, limits etc.
- The major variables in forecasting constraints are;
  - Notifications
  - Balance
  - Modelling (plant & market)
- Operational tools

This schematic shows
the movement of gas
away from Milford
Haven - almost pure
LNG mix seen north of
Manchester.



### The Commercial Backdrop

National Grid are obliged under its Licence to make available capacity beyond levels of network capability.

The Constraint Management Incentive encourages National Grid to maximise the release of capacity whilst minimising the cost of constraints.

The NTS Capacity Team manage enduring strategies, and develop bespoke ones, as required.

The GNCC manage realtime constraint risk, assessing most efficient approach, aligned to strategy.

# Constraint risk continually varies seasonally, day to day and within day due to a number of factors;

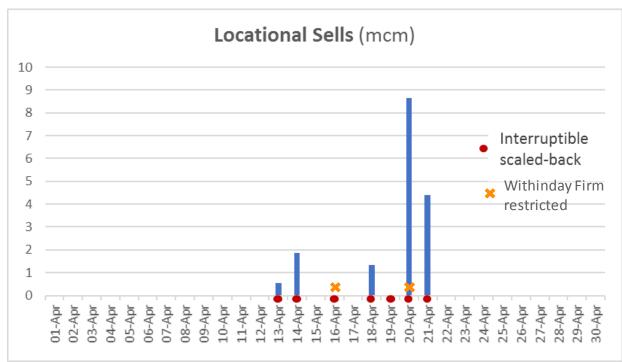
- Demand Lower DN and CCGT demand
- Supply levels, period it is sustained for, profiling etc.
- Pressure DN requirements, linepack and pressure fluctuations
- Plant availability (planned and unplanned), trip location and timing, limits

### **Constraint Management Actions Taken in April**

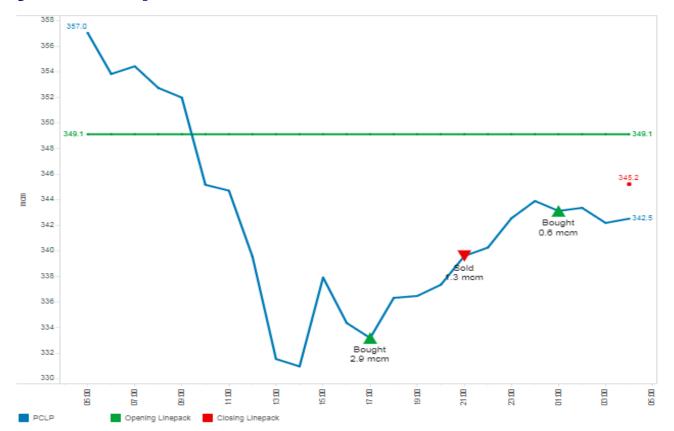
In summary, Interruptible Entry Capacity was scaled-back on 7 days, Withinday Firm withheld on 2 days, and Locational Sells taken on 5 days.

#### Why were these actions taken?

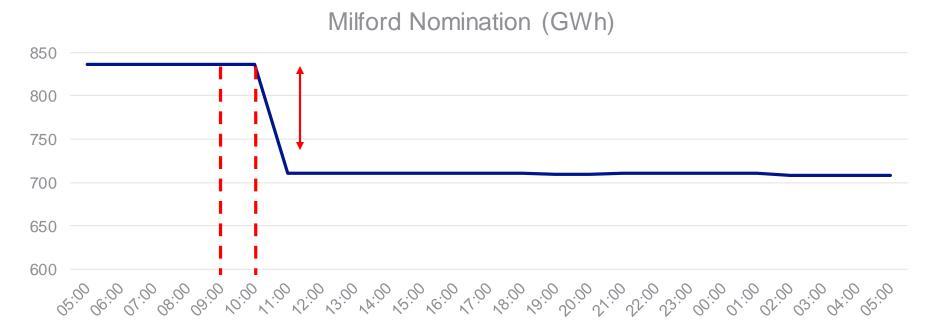
- Interruptible capacity was scaled back to reduce the risk of the forecast constraint.
- Daily Firm capacity was withheld where considered helpful in reducing constraint risk.
- Locational Sells were taken to reduce entry flows to manageable levels (e.g. daily capability).
- Buying Back capacity was considered less efficient given ~16mcm Firm capacity booked, beyond capability levels. Buy Back actions can also have more impact on market prices.



## Gas Day: 18th April 2020



### Example – 20th April



Locational Bids Accepted by 10am, with Nominations reflecting reductions shortly afterwards

### Example – 21<sup>st</sup> April





Locational Bids Accepted at 4pm and 5pm

**Gas Transmission** 

# Constraint Management Tools Available

Alison Tann NTS Capacity Manager



## **Constraint Management Tools Available**

Operational tools (internal)	Operational tools (external)	Commercial tools	Network Integrity	
Reconfigure Network Optimise Compressor Fleet Manage Outages	Agree Pressures (Distribution Network Operator (DNO) Only)  Flow Swaps (Distribution Network Operator (DNO) Only)  Enforce Contractual Offtake Rules	Scaleback Capacity (Entry Interruptible & Exit Off-peak)  Locational Energy Actions  Restrict Daily Capacity  Buy Back Firm Capacity  Offtake Flow Reductions  Constraint Management  Agreements	Operating Margins  Terminal Flow Advice (TFA) (Entry)  Critical Transportation Constraint  Gas Balancing Notification	
Information Provision (MIPI (Market Information Provision Initiative) / Website / Gemini / ANS (Active Notification System)				

**National Grid** 

The System Management Principles document can be found via the following link: <a href="https://www.nationalgridgas.com/about-us/how-were-regulated/gas-industry-compliance">https://www.nationalgridgas.com/about-us/how-were-regulated/gas-industry-compliance</a>

### Scaling Back Interruptible / Off-peak Capacity

National Grid may scale back up to 100% of Interruptible NTS Entry Capacity / Offpeak NTS Exit Capacity in areas of the NTS impacted by a potential constraint.

Aim:	Prevent a forecast constraint from happening and protect firm
	entry capacity rights where possible.

	D-1	D	
	Earliest time	Lead time	Last time for scale back
Entry	15:00, effective for 5am D	60 minutes (hour bar +1)	01:00 (process before 23:59)
Exit	15:00, effective for 5am D	4 hours	01:00 (process before 21:00)

- All restorations are applicable from the start of the next hour bar. Capacity may be partially or fully restored
- ANS notifications issued to Users to confirm scale back and restoration.

NB: Arrangements differ for Interconnection Points

Milford Haven: During April, we scaled back 100% of Interruptible NTS Entry Capacity on 7 days

### Withhold Daily Firm capacity

National Grid can restrict the release of daily capacity in the Within Day and/or Day Ahead auctions

Aim:	Prevent a forecast constraint from happening and protect firm entry capacity rights where capacity has already been allocated.
Process:	Notified through ANS – before the auction is due to run.
	A further ANS notice shall be issued when the constraint has been resolved allowing participation in the auctions.

Milford Haven: During April, we withheld 100% of Daily Firm capacity on 2 days

### **Locational Energy Actions**

Users are requested to post offers to buy gas from National Grid at the ASEP(s), or at an NTS Exit Point(s) in the area.

Aim:	Increase or reduce actual flow rates without affecting capacity entitlements.	
Process:	Users will be <b>notified via ANS</b> of any requests by National Grid for locational bids or offers.	
	Users post bids or offers to the Locational Energy Market within the WeblCE Platform.	
	National Grid accepts bids or offers based on factors including cost, location and lead-time in line with the System Management Principles Statement.	
	User approves trade(s) in Gemini. The trade must be accepted within 60 minutes to avoid a Physical Renomination Incentive (PRI) Charge.	

Milford Haven: During April, we took Locational Sell actions on 5 days, with a total of 11 bids accepted

**Gas Transmission** 

**Summer Outlook** 

Karen Healy

Gas Network Strategy Analyst



### **Gas Summer Outlook**

The Gas Summer Outlook was published on Thursday 16th April. Here are the key messages;

#### Demand:

- 1. The forecasts contained within the publication were compiled before the COVID-19 outbreak. We have provided a qualitative assessment of the potential impact of COVID-19 throughout the publication.
- 2. We expect demand to be lower than seasonal normal levels due to reductions in business and industrial activity.
- 3. With more people staying at home as part of COVID-19 controls, we could see an increase in domestic demand; but as temperatures rise this effect could diminish.
- 4. Any increase in domestic demand would be far outweighed by the expected reduction in demand from businesses and industry.
- 5. Low demand conditions on the NTS increase network resilience.
- 6. We have the right tools and services available to manage operability.

#### Supply

- 1. The outbreak of COVID-19 is not predicted to affect the security of supply to the UK.
- 2. Supply is available from multiple diverse sources & we expect there will be sufficient gas supply available to meet energy demands for the coming summer.
- 3. We envisage LNG supply to be high again this year, similar to the levels we saw in 2019.

### **Gas Summer Outlook**

If you'd like to be added to the mailing list for Gas Publications, please let us know.

We really value your feedback on our publications; please send any comments you have.

Box.OperationalLiaison@nationalgrid.com

You can find the Gas Summer Outlook 2020 here:

https://www.nationalgridgas.com/insight-and-innovation/summer-outlook

**Gas Transmission** 

# MIPI Project Update

Martin Cahill Operational Liaison Lead



### **MIPI Project Remaining Deliverables**

# The new MIPI system will go live within the next few months

This will be an upgrade of infrastructure (providing the same data)

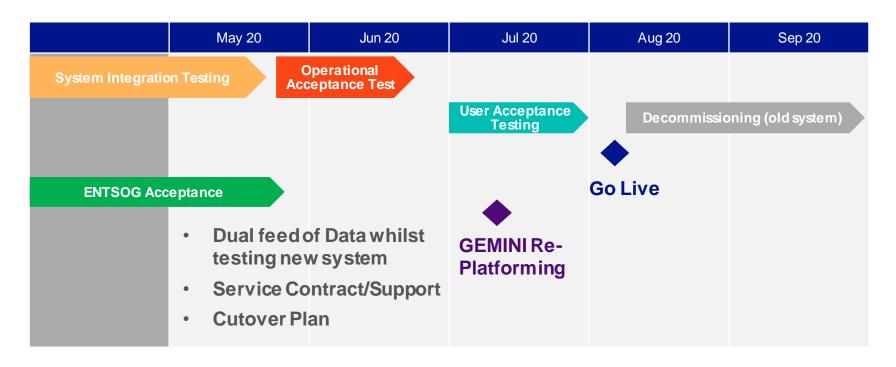
Alongside the upgrade of infrastructure, we are introducing improved data quality measures, alerting and monitoring of MIPI and a new support model which should lead to fewer outages and issues with individual data items.

Today, we will also be confirming the long-term approach for future enhancements to MIPI

### **Delivered so far:**

- Instantaneous Demand Data
- NG Hourly Trades
- Updated Prevailing View Screen
- Custom Data Download Tool

### **Project Remaining Timeline**



### **Prevailing View Pages**

Recent fixes implemented to supply and demand data

Both old and new sites available currently

Proposal is to make new site the default page when accessing online or through a search engine, with a link to old page available

Support for old page will be phased out

Flow data – we will be archiving decommissioned sites



### **Data: Future Approach**

The Energy Data Taskforce, commissioned by Government, Ofgem, and Innovate UK, has set out five key recommendations that will modernise the UK energy system and drive it towards a Net Zero carbon future within their report 'A Strategy for a Modern Digitalised Energy System':

- 1. Digitalisation of the Energy System
- 2. Maximising the Value of Data
- 3. Visibility of Data
- 4. Coordination of Assets
- 5. Visibility of Infrastructure and Assets

"Data will play a crucial role in enabling competition and innovation to drive down prices for customers and provide them with new products and services. This is why Ofgem fully supports the Taskforce's five recommendations to improve data use. We will be working with BEIS, consumer groups and the industry to ensure better use of data unlocks a brighter future for energy consumers."

Martin Cave, Ofgem chairman

There is an increasing need for more visible and relevant data for all industry participants to be able to utilise. We are committed to providing more data and working with the industry to ensure all the data is relevant and fit for purpose.


### **Evolutionary path towards the EDTF Recommendations**

**Today**: The Energy Data Taskforce recommendations are subject to ongoing consultation with the industry, discussing the practicalities of how to deliver this vision. This doesn't preclude us from making stepwise improvements, which take us a step closer to achieving the broad aims set out by the Taskforce.

Next Steps: Q3 2020

Improved Data Governance Process

**Improved Data Dictionary** 



EDFT Aim: Energy Sector Uniform Standards

Data Triage Process

**Data Catalogue** 

**Proposed Data Governance process Update data Dictionary** Ofgem **Update UNC operational** Condition **Reporting Manual** A11 (18) Implement in MIPI approval Yes UNC **Publication of** (within 14 modification proposal on the Data days) Yes process Add a Community website New **Discussions at Gas** Reject Request Data-Ops forum and Majority vote item. Objection ) **Transmission** amend Workgroup (WG) or delete using the EDTF a data Openness Triage item **Process** Request **Email issued from** Seek Yes Define data-item Joint Office to all approval Support and no flags request 1 month from UNCC Publish trial data Intention with the email

**Data Community Website** 

Continual discussions at Gas Ops forum & Transmission WG

Intention with the emains provide the same visibility as the UNC modification process

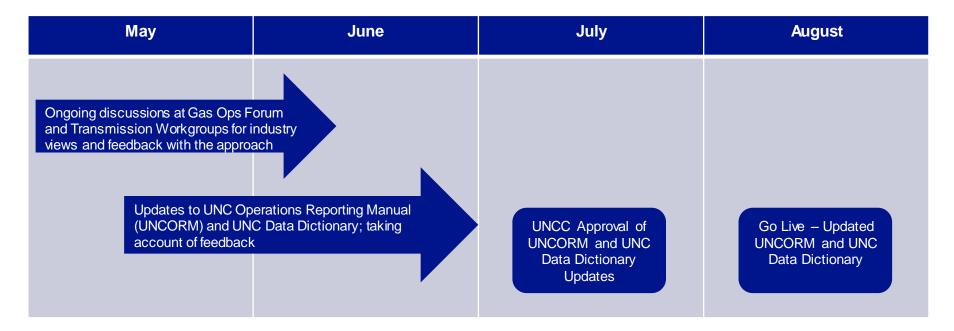
**National Grid** 

92

### Improvements to the Data Dictionary

- Include 100% of data currently available on MIPI
- Add some status fields (Live/Not Live; First Published and Last Published
- Improve the data definitions, making it easier for new entrants and wider stakeholders (e.g. academics) to understand the data.
- Remove Data items no longer published >= 5 years. (MIPI holds data up to 5 years old.)
- Visibility of these draft proposals will be made at Future Gas Forums and via Industry Workgroups such as the Gas Transmission Working Group as usual.

### **Timeline / Next Steps**



The Data Triage process will be ongoing, taking into consideration any EDTF recommendations working alongside the ENA.

All updates and impacts will be communicated to industry, with a chance for feedback, via Gas Ops forum, Transmisson workgroup etc.

**Gas Transmission** 

# GEMINI Re-Platforming Project

Martin Cahill Operational Liaison Lead



### **Gemini Re-Platforming Extended Outage**

- Extended outage will be required on the Gemini system on 5th July 2020
- Estimated outage window is currently anticipated to be between 8 to 12 hours
- Provisional timescales for the Gemini Re-Platforming implementation are as follows:
  - Gemini Maintenance Window: 03:00 to 5:00
  - Extended outage: 05:00 to 13:00
  - In the event of a rollback an additional outage will be required from 13:00 to 17:00
- Details have already been circulated via the Xoserve Change Pack and Xoserve Change Managers meeting
- Details will continue to be circulated to the industry via the usual comms channels

Gas Transmission

# Close

**Joshua Bates**Operational Liaison & Business
Delivery Manager

